## Lesson 4 Vocabulary and story

- 1 Think Where can you walk on a day trip in the countryside?
- 2 Listen, point and repeat. 🕬 🎧
- Listen and say where the person is walking.







1 up the hill

2 down the steps





3 over the bridge


4 through the trees




5 along the river

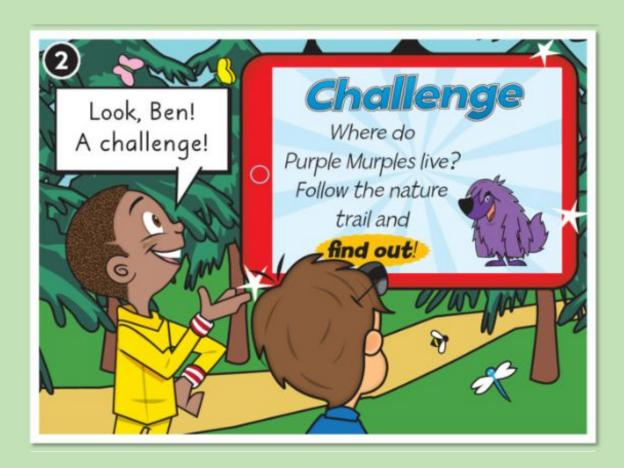


6 past the house



- BEFORE YOU READ This story is about a nature trail in a forest. Can you guess what Ben and Noah see?
- 5 Listen, read and check your ideas.
- 6 AFTER YOU READ Watch the story video. Complete the activities. AB Page 9














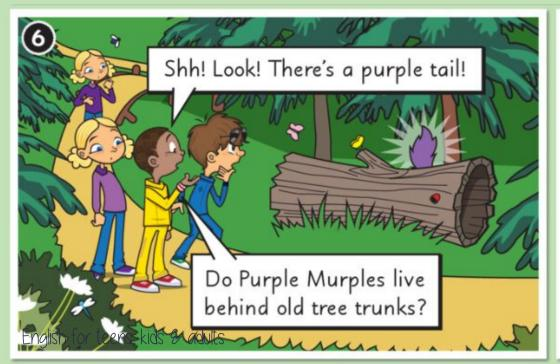



























Prepositions of movement • Story

13 thirteen









- 1 REMEMBER THE STORY Read.
  Which sentence isn't in the story?
  - 1 Don't go through the trees.
  - 2 Don't go down the steps.
  - 3 Walk over the bridge.
  - 4 Go up the hill.

## Look!

The short form of do not is don't.

Do not go up the hill. = Don't go up the hill.

2 Look at the sentences in activity 1. Answer.

Which sentences tell you to do things? Which sentences tell you not to do things?





3 Listen and follow. Think Give instructions for your friend to mime.

up the hill.
down the steps.
over the bridge.
Walk
Run
along the river.
past the house.

go Don't walk run up the hill.
down the steps.
over the bridge.
through the trees.
along the river.
past the house.

Walk over the bridge.





## Think, pair, share! Choose an animal and say how to get to it. Then tell your class your friend's route.

squirrel

mouse


duck

rabbit

bat

snake

To find my animal, go along the river. Go over the bridge. Don't go down the steps. Go up the hill.





To find the rabbit, go along the river.
Go over the bridge.
Don't go down the steps. Go up the hill.

fourteen

14

**Imperatives** 

