



Where does the tourist want to go?





	Tourist:	Er Excuse me I'm looking for the Science Museum.
- A	Amy: Tom:	The Science Museum? Yes, it's Hey, I know where it is, it's in Green Street.
The second	Tourist: Tom:	Where's Green Street? Is it far? No, it isn't. <u>Go straight on</u> , then turn right
	Amy: Tom:	You mean turn left, Tom. Oh yes, turn left. Go past the cinema and the museum is on the left. It's opposite the park.
	Amy: Tom: Amy:	But it's on the right, Tom. What's on the right? The museum, Tom. You don't know your left from your right!



How can we ask for directions?

How can we give directions?



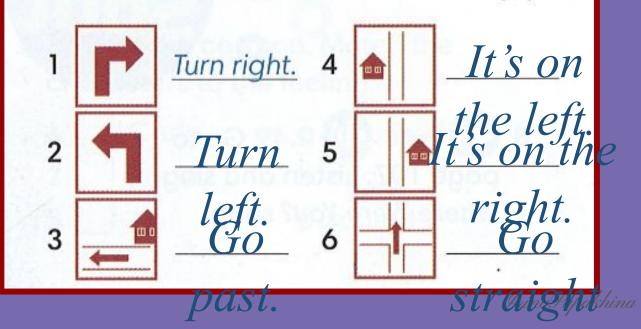
Communication Directions

Asking for directions

Excuse me. Where's North Street? I'm looking for a library. How can I get to the Science Museum? Is it far?

Giving directions

It's in/on *Green Street*. Go straight on. Go past *the cinema*. Turn left. / Turn right. It's on the left. / It's on the right. 3 Look at the pictures and give directions. Use the Communication box to help you.



Communication Directions

Asking for directions

Excuse me. Where's North Street? I'm looking for a library. How can I get to the Science Museum? Is it far?

Giving directions It's in/on Green Street. Go straight on. Go past the cinema. Turn left. / Turn right. It's on the left. / It's on the right.



1 of 12 >	√ 0
I the to How park can get ?	
Submit Answers	K 7
Go Getter (2) 5.4	Share





2.52 Circle the correct answer. Then listen and check. Show the library on the map in Exercise 5. Is it A, B or C?
Boy: Excuse me. I'm looking 'for/ to the library.
Girl: There's a library (in) at North Street.
Boy: Where's North Street? Is it far?
Girl: No, it isn't. Go straight 'on/ in, past the hotel. Then
4go (turn ight. The library is ⁵ in (on the left, opposite the bank.

Boy: Thanks!

Communication Directions

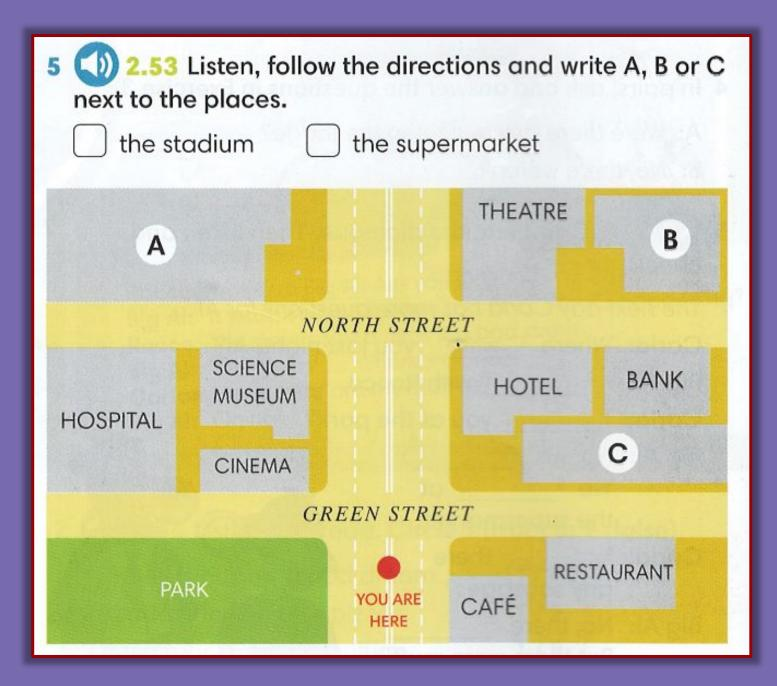
Asking for directions

Excuse me. Where's North Street? I'm looking for a library. How can I get to the Science Museum? Is it far?

Giving directions

It's in/on *Green Street*. Go straight on. Go past *the cinema*. Turn left. / Turn right. It's on the left. / It's on the right.







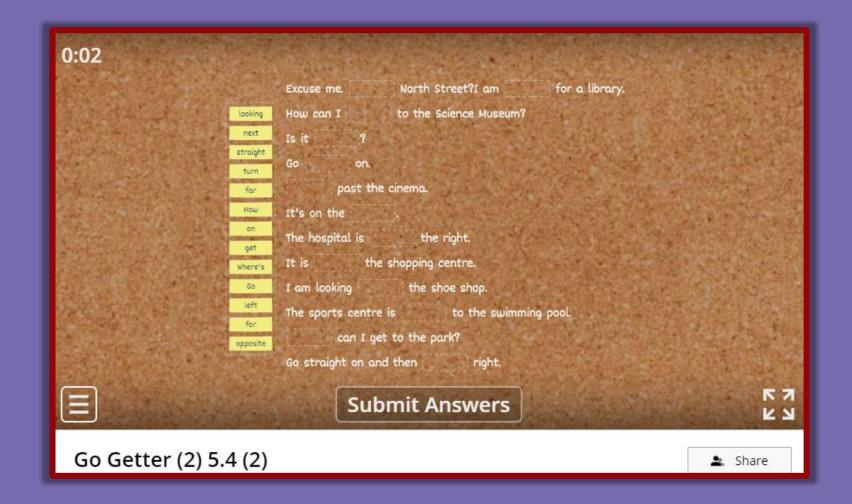
Communication Directions

Asking for directions

Excuse me. Where's North Street? I'm looking for a library. How can I get to the Science Museum? Is it far?

Giving directions It's in/on *Green Street*. Go straight on. Go past *the cinema*. Turn left. / Turn right. It's on the left. / It's on the right.

^prinaPapakhina





Communication

3 Look at the map. Complete the dialogues with one

12 Directions

Asking for directions

Excuse me. Where's North Street? I'm looking for a library. How oon Lgot to the Galance Museum? Is it far?

Giving directions

It's in/on Green Street. Up straight on. Go past the cinema. Turn left. / Turn right. It's on the left. / It's on the right.

Complete the directions with the words in the box.



1 _Go_ str	aight on.	
2 Then	right.	
3 00	the bonk.	
4 Turn		
5 Go	on and then turn	right.
6 The hosp	ital is the rig	ght.
7 It'o	the museum.	

2 Complete the dialogue.

A: "Excuse me. fm ²_____for the History Museum. Is it ³_____? B: No, it's not for. It's ⁴_____Brown Street. Go ^a_____the bank. Then ^a______right - that's Brown Street. A: OK. B! UsB '_____ bh. The Museum is ^a______the left, opposite the park. A: Thank you.





- 1 A: Excuse me. Where's the cinema?
- B: It's in ³_<u>River</u>_Street. ³_____ post the supermarket. Turn ³_____ of the ⁴_____ Then go straight on. The cinema is on the ⁵______, apposite the ⁶______.
- 2 A: Excuse me. How can I get to the park?
 B: It's not far. Go ? ______ on. Go past the
 * _____, café and the * _____. They are
 all on the right. The park is next to the bank,
- 8: It's in River Street. Go¹¹______. The shoe shop is on the right.
- 4 Use the map in Exercise 3 to write your own dialogues.
- 1 A: Excuse me. Where's the Ibrary?
- B:
 2 A: Excuse me. How can I get to the museum?
- B:______Extra Online Practice

Unit 5, Video and Communication www.myenglishlab.com

x



Put the sentences in the correct order to make dialogues and act them out in pairs. Then replace the <u>underlined</u> words with your own ideas or use the pictures. Act out the dialogues again.

