

Aim

• To understand how to read a clock on the hour.

Success Criteria


MAGNETIC S

- Know that a clock has a minute hand and an hour hand.
- Know that the time can be shown on a clock face and in writing.
- Know the big hand points to 12 on the hour.



Clocks like this one have two hands. The big hand shows the minutes. The small hand shows the hours. The number the small hand points to tells us the hour.


For now we are only going to be looking at the small hour hand and the big hand will be staying on 12.




Three o'clock

This clock is showing the hour as the big hand is pointing to twelve.

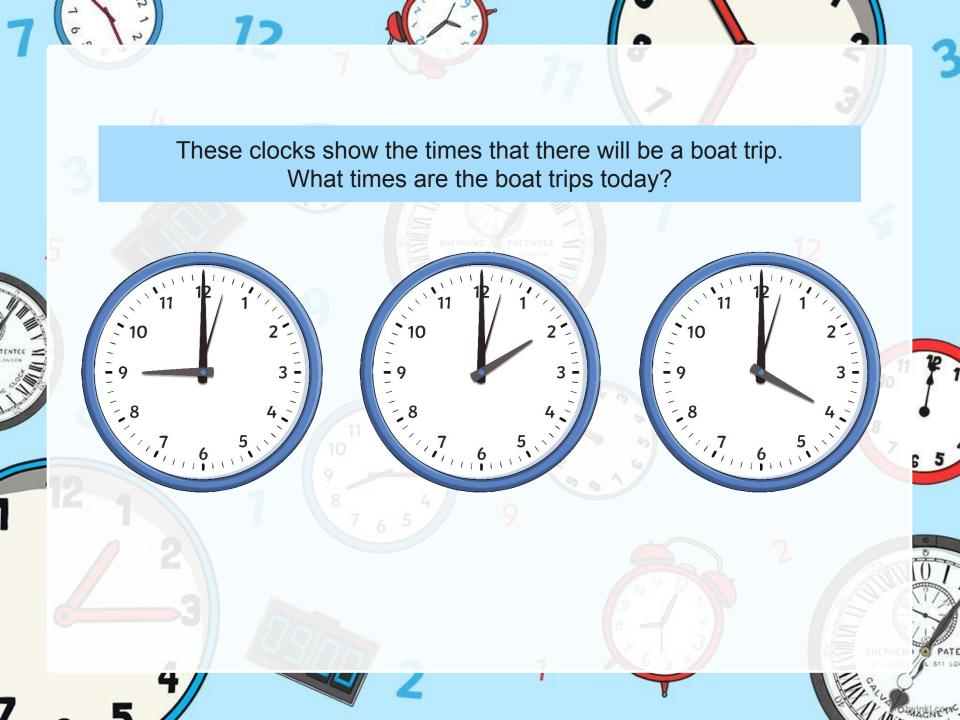
The small hand is pointing to 3 so this shows us the time is **three**o'clock, or 3 o'clock.



Three o'clock







Plenary

What times do these clocks show



