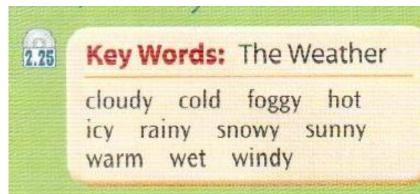







What is the weather like today?





6. sunny/clear7. cloudyсолнечно/яснооблачно

8. raining идёт дождь 9. snowing идёт снег





2.25

Key Words: The Weather

1

cloudy cold foggy hot icy rainy snowy sunny warm wet windy





- 1. Who is there in the picture?/Who can you see in the picture?
- 2. Where is he?
- 3. What special day is it? Why do you think so?
- 4. How old is he? How do you know?
- 5. How does he feel?



The Students one-by-one write verbs with --ing on the blackboard ! Two teams -competition!!!!

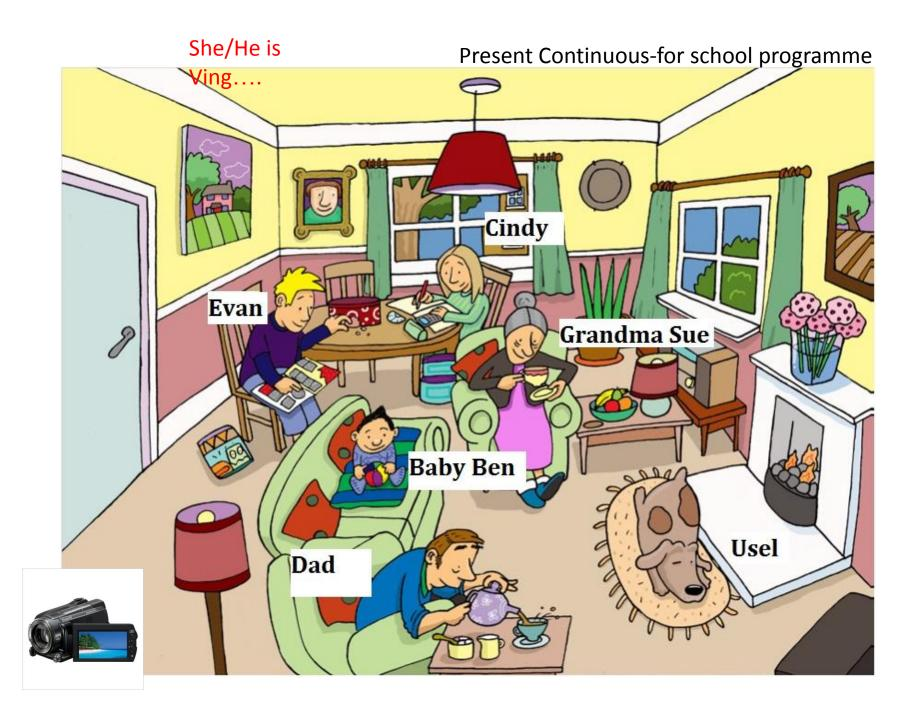
67 Add -ing to the verbs as in the example:

cut
 sit
 read
 drink
 do

cutting


6. sing 7. make 8. kick 9. play 10. sleep 11. fight 12. clean 13. run 14. jump 15. talk

16. watch 17. cook 18. eat 19. swim 20. dance



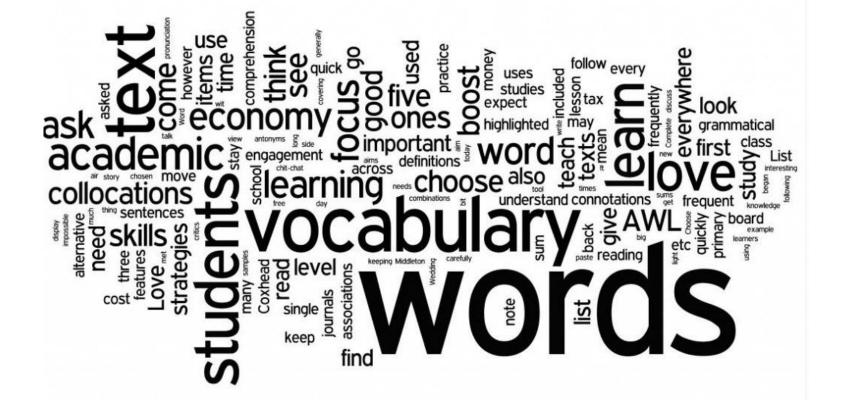
LISTENING TEST






Let's check up your homework





He makes 'English breakfast': bacon and eggs, sausages, tomatoes and mushrooms, with toast and tea.	Dan's breakfasts are very popular!
Top Spots: Best Posh Piez	
On Mondays and Wednesdays, Dan cooks one of his special meat pies for lunch.	On Tuesdays and Thursdays he makes pasta with a sauce of tomatoes and peppers.







Prison 1!





- 1. Learn new phrases and prison1 by heart
- 2. Remember the order of writing the letter!
- 3. Exam task!
- 4. Grammar (have got and has got)
- 5. Tasks for extra club!!

34	сдание 6. Что делать: Помоги Тому дописать его писи другу Нику. Как делать: Прочитай письмо с пропусками. Прочитай слова и фразы в рамке. Посмотри на пример. Вставь в пропуски подходящие по смыслу слова и фразы из рамки. Обращай внимание на знаки препинания!
	Пример: (0) <u>Dear</u> (1)
	Thank you for your letter. (2) I love summer so much! Last year I spent it with my family in the countryside. We swam in the river, walked and had a lot of fun. (3) (4) Yours, (5)
	Tom Hope to hear from you soon. How are you? Dear What's your favourite season? Nick,

she has got she's got it has got it's got we have got we've got you have got you've got	Negative Full form	Short form	Question
she has got she's got it has got it's got we have got we've got you have got you've got they have got they've got Grammar cor We use have got with I, With he, she and it we u She has got a brother.	l have not got you have not got	l haven't got you haven't got	Have I got? Have you got?
you have got you've got they have got they've got Grammar cor We use have got with I, With he, she and it we u She has got a brother. To make the negative we He has not got a sister.	he has not got she has not got it has not got	he hasn't got she hasn't got it hasn't got	Has he got? Has she got? Has it got?
 We use have got with I, With he, she and it we u She has got a brother. To make the negative we He has not got a sister. 	we have not got you have not got they have not got	we haven't got you haven't got they haven't got	Have we got? Have you got? Have they got?
 personal pronoun (I, you short answer we do not r Have you got a pet? 	se has got. They have got bikes. e put not after have or ha We have not got rolle e always begin with Have t, he, she, it, we, they) an epeat got.	r blades. or <mark>Has</mark> . Then we put nd then <mark>got</mark> . When we	

Have got, possessives



Write the short form.

You've got a nice bag.

••••••	 	•••••
	 	•••••
	 	•••••
•••••	 	
	 	•••••



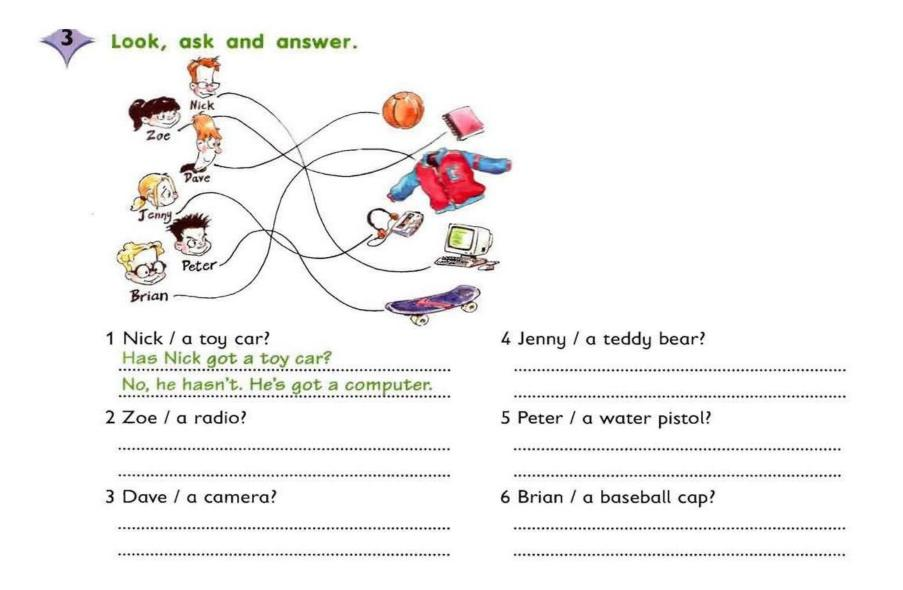
Choose and write.

have has

Have... you got a tennis racket?
 She got long hair.
 It not got batteries.

4 | got brown eyes.

5 They got three kittens.6 he got long arms?7 We got a big house.8 she got a skateboard?



ЧАСТЬ 1. Чтение. Письмо

TECT 1

Задание 1. Что делать: Подбери транскрипцию к слову. Как делать: Прочитай слова А-F. Прочитай транскрипции 1-6. Посмотри на пример. Найди в рамке подходящую к слову транскрипцию и впиши её номер в пропуск рядом со словом.

Extra club!

Пример:	A. like4	1. [lɪtl]
	B. lesson	2. ['lesn]
	C. listen	3. [laɪf]
	D. life	4. [laɪk]
	E. live	5. [lɪv]
	F. little	6. ['lɪsn]

Задание 2. Что делать: Составь слово из букв.

Как делать: Посмотри на образец. Посмотри на картинку и буквы рядом с ней. Из букв собери слово, обозначающее картинку. Запиши слово в пропуск рядом с картинкой.

