


Let's practise Sam's Sounds and Tricky Words!







You could use the double-sided mnemonic flashcards instead to practise Sam's Sounds today.






Click me for Kit's teaching tips!

Robot-Talk Time

Revisit and Review



Can you robot-talk each picture below?






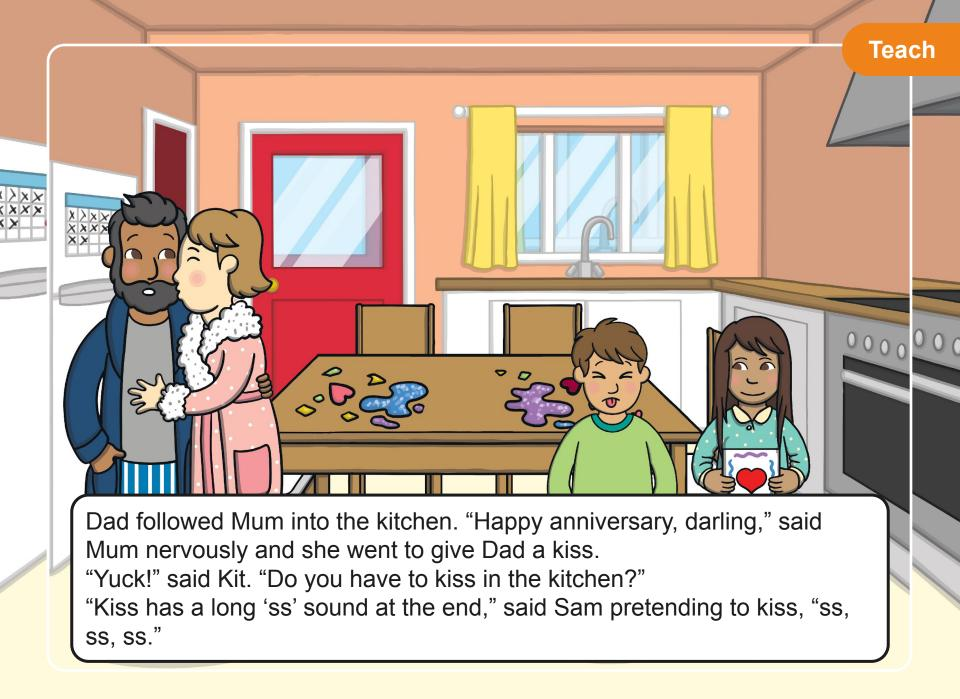








and Sam. "Anniversary?" questioned Mum, looking confused.




At the end of some words, the 's' sound is written as...



Teach







Action

Pretend to blow a kiss.



Write It, Feel It

Curl around and around the snake's body. Repeat once more by starting at the top.



A 'sound bar' is used to represent two letters working together to make one sound.



Click me for Kit's teaching



Love Heart Words

Sam was cutting out love hearts to decorate the anniversary card. She noticed that some of the love hearts had pictures on. Can you find the correct letters to make the 'ss' words?



Don't forget to use your robot arms to sound out the words.



Click me for Robot Rick tips!




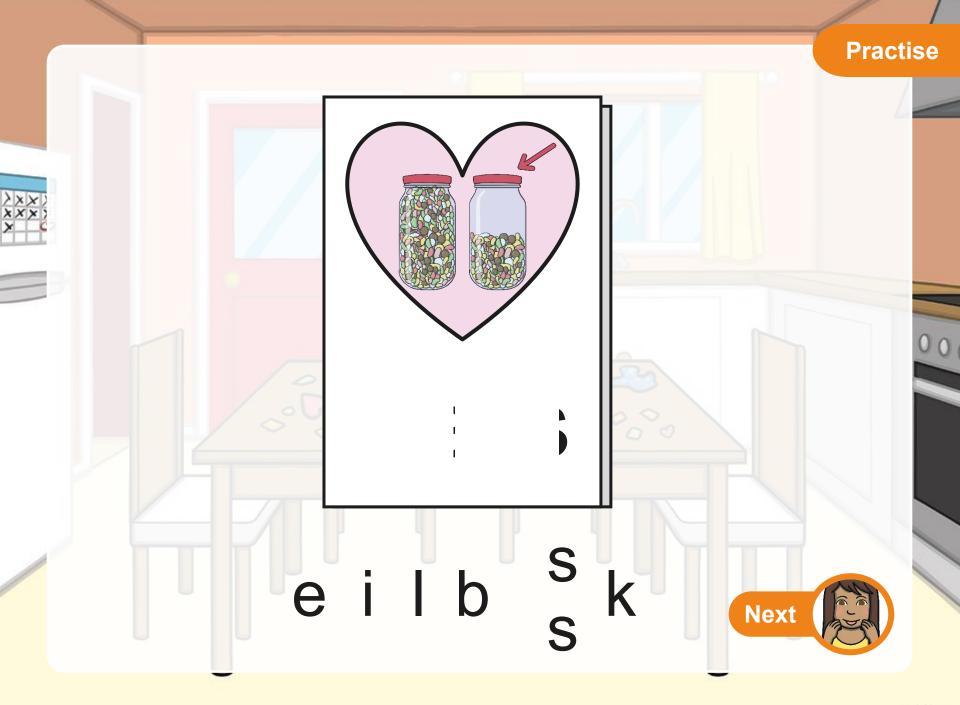
Practise

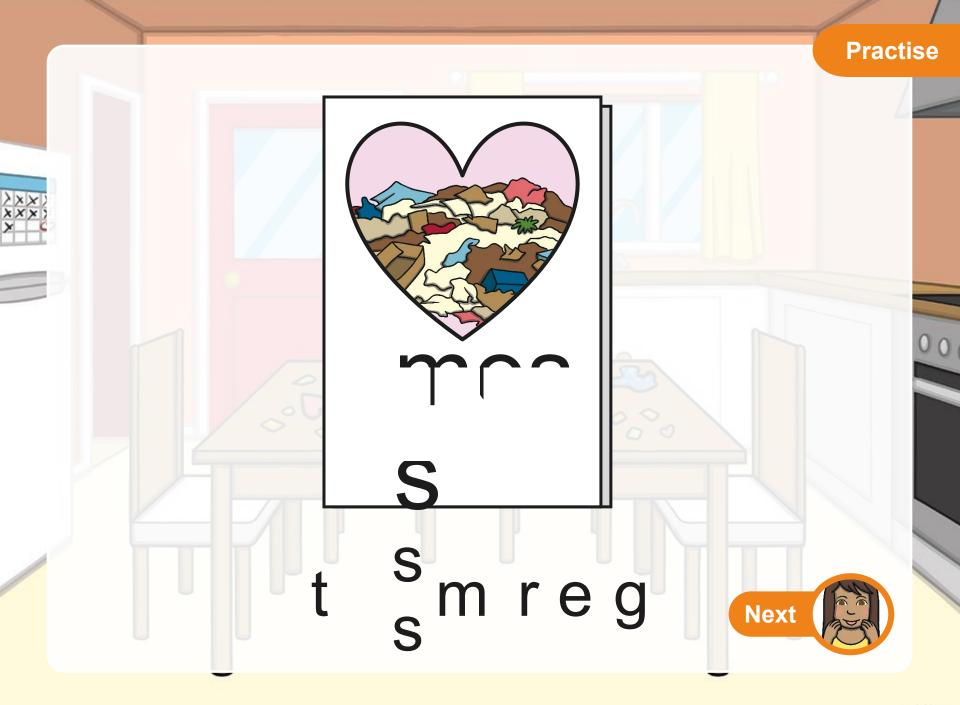


s diak l














Dad was also confused about the anniversary celebrations. "What have you got for Mum, Dad?" asked Sam. Dad looked worried.



Caption Time


What did Dad give to Mum? Look at the picture and write a caption to match.



Click 'Suggestion' to see a suggested caption for the picture.



Click me for Kit's teaching tips!







on their sound mat.



Click me for Kit's teaching tips!



inkl.com

