QUALITY OF LIFE

Olga Zavodskaya





The term quality of life and factors affecting quality of life
 The Top Countries from 2013 UN Human Development
 Ranking and the quality of life in Norway, Australia,
 United States

Quality of life and happiness





Wealth Employment Environment Physical and mental health Education Recreation and leisure time Social belonging

<u>The Top Countries From 2013 UN</u> <u>Human Development Ranking</u>



Human Development Index DLife expectancy DEducation DIncome

Human development indices

	Human Development Index
HDI rank	Value
RY HIGH HUMAN DEVELOPMENT	ſ
1 Norway	0.955
2 Australia	0.938
3 United States	0.937
4 Netherlands	0.921
5 Germany	0.920
6 New Zealand	0.919
7 Ireland	0.916
7 Sweden	0.916
9 Switzerland	0.913
10 Japan	0.912
11 Canada	0.911
12 Korea, Republic of	0.909
13 Hong Kong, China (SAR)	0.906
13 Iceland	0.906
15 Denmark	0.901
16 Israel	0.900
17 Belgium	0.897
18 Austria	0.895
18 Singapore	0.895
20 France	0.893
21 Finland	0.892
21 Slovenia	0.892
23 Spain	0.885
24 Liechtenstein	0.883

25	Italy	0.881
26	Luxembourg	0.875
26	United Kingdom	0.875
28	Czech Republic	0.873
29	Greece	0.860
30	Brunei Darussalam	0.855
31	Cyprus	0.848
32	Malta	0.847
33	Andorra	0.846
33	Estonia	0.846
35	Slovakia	0.840
36	Qatar	0.834
37	Hungary	0.831
38	Barbados	0.825
39	Poland	0.821
40	Chile	0.819
41	Lithuania	0.818
41	United Arab Emirates	0.818
43	Portugal	0.816
44	Latvia	0.814
45	Argentina	0.811
46	Seychelles	0.806
47	Croatia	0.805



NORWAY














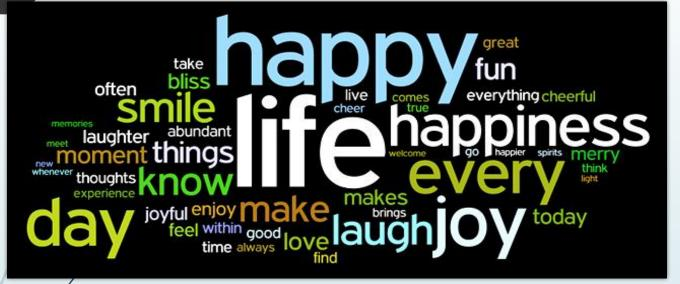
THE UNITED STATES








QUALITY OF LIFE & HAPPINESS





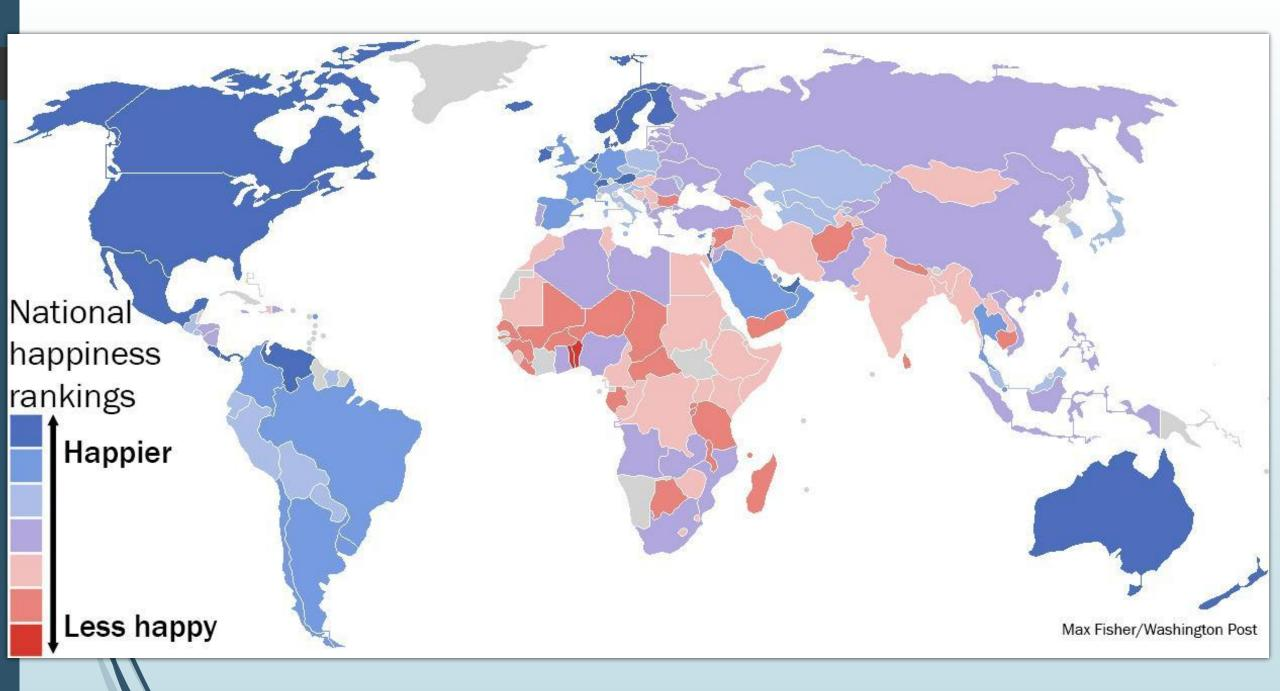


QUALITY OF LIFE & HAPPINESS



INDICATORS

GDP per capita
Life expectancy
Social support
Perceptions of corruption
Prevalence of generosity
freedom



1. Denmark (7.693) 2. Norway (7.655) 3. Switzerland (7.650) . 4. Netherlands (7.512) 5. Sweden (7.480) 6. Canada (7.477) 7. Finland (7.389) . 8. Austria (7.369) 12-4 9. Iceland (7.355) 10. Australia (7.350) 11. Israel (7.301) 12. Costa Rica (7.257) 13. New Zealand (7.221) 14. United Arab Emirates (7.144) 15. Panama (7.143) 16. Mexico (7.088) 17. United States (7.082) 18. Ireland (7.076) 19. Luxembourg (7.054) 20. Venezuela (7.039) 21. Belgium (6.967) 22. United Kingdom (6.883) 23. Oman (6.853) EH 24. Brazil (6.849) 25. France (6.764) -26. Germany (6.672) H 27. Qatar (6.666) 28. Chile (6.587) and the second 100-1 29. Argentina (6.562) 30. Singapore (6.546) 31. Trinidad and Tobago (6.519) 32. Kuwait (6.515) 33. Saudi Arabia (6.480) 34. Cyprus (6.466) 35. Colombia (6.416) 36. Thailand (6.371) 37. Uruguay (6.355) 38. Spain (6.322) 39. Czech Republic (6.290) 40. Suriname (6.269) 41. South Korea (6.267) 42. Taiwan (6.221) 43. Japan (6.064) 44. Slovenia (6.060) 45. Italy (6.021) 46. Slovakia (5.969) 47. Guatemala (5.965) 48. Malta (5.964) 49. Ecuador (5.865) and the second **B** 50. Bolivia (5.857) 51. Poland (5.822) 52. El Salvador (5.809) 1 2 3 7 8 0 4 5 6 9

Figure 2.3: Ranking of Happiness: 2010-12 (Part 1)

Base country (1.977) + residual

Explained by: healthy life expectancy
 Explained by: perceptions of corruption

Explained by: GDP per capita
 Explained by: freedom to make life choices

Explained by: social support
 Explained by: generosity

10



<u>DENMARK</u>





The problem of quality of life is typical, because the developing countries have a very poor quality of life.



Many thanks for your attention!

QUALITY OF LIFE

Olga Zavodskaya

