



The Present

Revision of tenses

Created by Evgeniya Starikova



1. Look at the name of the cartoon.

- What is it going to be about?






the
present



2. Describe the pictures.



3. What is the boy going to do?



3. What do you think is there in the box?




5. Do you think the boy will be happy about such a present?

Would you be happy to get a present like this?



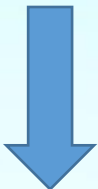
6. Tell the story following the pictures. Use Present Simple or Continuous





7. What do you think is going to be in the end of the cartoon?

8. Now watch the whole cartoon and check your ideas.



https://www.youtube.com/watch?v=dEO6Fmd_8iw



9. Answer the questions:

- How did the boy feel at the beginning of the video?
 - Why did the boy get angry with the puppy?
 - Why did he change his mind in the end?
- Why did the boy's mom give him a three-legged puppy?



10. Put the verbs into the correct form to complete the story.

The boy _____ (PLAY) computer games when his mom _____ (COME IN). She _____ (BRING) a big box and _____ (PUT) it onto the coffee table. The boy _____ (PAUSE) the game before he _____ (OPEN) the box. There _____ (BE) a cute little puppy inside this box. The boy _____ (BEEN) happy before he _____ (realize) that the little dog _____ (BE) three-legged. The boy _____ (GET) really angry and _____ (THROW) the puppy away. The dog _____ (COME BACK) with a ball in its mouth, _____ (LOOK) very kindly at the boy asking to play. The boy _____ (TAKE) the ball, _____ (STAND UP) and _____ (GO) towards the front door to take the puppy for a walk. The boy _____ (TURN OUT) to have one leg. Now the boy _____ (NOT BE) angry anymore. He finally _____ (FIND) his best friend!

11. This is a photo from your album. Describe the photo to your friend

You will have to start speaking in 1.5 minutes and will speak for not more than 2 minutes (12–15 sentences). In your talk remember to speak about:

- where and when the photo was taken;
- what/who is in the photo;
- what is happening;
- why you keep the photo in your album;
- why you decided to show the picture to your friend.



12. Compare and contrast the two pictures.

