

#### **CHAPTER 4**

### Lesson 13

#### Warm up



#### Before You Read

Look at the pictures. They are both toilets. How are they alike? How are they different?

They are alike because they have holes. They are different because the bathroom in picture (a) has doors. Video



#### **Before You Read**

Look at the pictures. They are both toilets. How are they alike? How are they different?

They are alike because they have holes. They are different because the bathroom in picture (a) has doors.

# Key Words





## fertilizer





## pour



## drain



## flush toilet





## public





## container

#### Practice



## drain





## fertilizer

#### Practice



## container





## pour






## public

#### Practice




## flush


## a substance added to soil to help plants grow



## to make a liquid flow from or into a place




# a pipe that carries a liquid away



# to cause a strong flow of water to clean (a toilet)

# able to be used freely by all members of a society



# an object that holds other things













